# Hospital Based Sentinel Surveillance CH-SUR

# Influenza Report 2023 Week 4

Data status: 2023-02-06

#### **About Hospital Based Sentinel Surveillance CH-SUR:**

Since 2018, hospitalisations of patients infected with influenza have been recorded, each year starting from November, in a hospital sentinel surveillance system (influenza Hospital Based Surveillance CH-SUR). The aim of this surveillance is to obtain detailed clinical and epidemiological information on the burden of disease, clinical course such as ICU treatment, risk factors and management of influenza patients. The FOPH, the Institute of Global Health of the University of Geneva and the Infection Control Program of the Geneva University Hospitals (HUG) are jointly coordinating CH-SUR. This project is financed by the FOPH.

#### Important note:

All epidemiological and clinical data included in this report are to be interpreted with caution, given the limited number of patients and events. **Additional registrations are expected**.

This data is not representative for whole Switzerland, but represents the situation in the CH-SUR hospitals partners (17 Swiss institutions).

A list of essential definitions is provided at the end of the document.

#### **Contact:**

Questions regarding this report can be sent to the following e-mail address: ch-sur@unige.ch

## 1. Summary of new influenza episodes during the week 2023-04

- During the reporting week, the number of influenza episodes (n = 56) decreased by 24% compared to the previous week (n = 74) (Figure 2). The proportion of nosocomial infections decreased compared to the previous week and represents 4% (n = 2) of influenza episodes with known acquisition of infection (5 unknowns).
- During the reporting week, Influenza type A virus was detected in 44 (86%) episodes, and influenza type B virus in 7 (14%) episodes. Influenza type was unknown for 5 episodes.
- During the reporting week, we have information about the patient's vaccination status for 12 out of the 56 influenza episodes (44 unknowns). 11 (92%) influenza episodes occurred among non-vaccinated patients.
- During the reporting week, 28 (50%) influenza episodes concerned patients aged 65 years and over, and 18 (32%) influenza episodes concerned children under the age of 15 (Figure 1). 0 is unknown.
- During the reporting week, 5 (12%) influenza episodes concerned patients admitted to intermediate care (16 unknowns). Among those, 3 (60%) required non-invasive ventilation.
- During the reporting week, 3 (10%) influenza episodes concerned patients admitted to ICU (25 unknowns). Among those, 2 (67%) required non-invasive ventilation, 0 (0%) required invasive ventilation and 0 (0%) required ECMO.

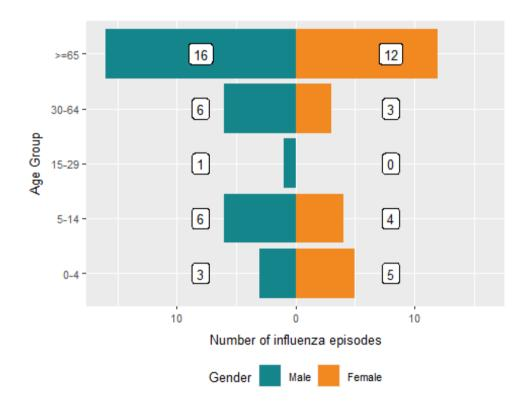


Figure 1: Demographic characteristics of new influenza episodes during the week 2023-04

### 2. Summary of influenza episodes for the season 2022-2023:

- During this season, from week 2022-44 to week 2023-04 in the CH-SUR hospitals, we registered a total of 1794 influenza episodes including 231 (13%) nosocomial infections. For 34 influenza episodes, it is unknown if the infection is nosocomial (Figure 2).
- During this season, Influenza type A virus was detected in 1724 (97%) episodes, and influenza type B virus in 48 (3%) episodes. Influenza type was unknown for 22 episodes.
- During this season, we have information about the patient's vaccination status for 491 out of the 1794 influenza episodes (1303 unknowns). 403 (82%) influenza episodes occurred among non-vaccinated patients.
- A total of 1004 (56%) influenza episodes concerned patients aged 65 years and over (Figure 3). 332 (18%) influenza
  episodes concerned children under the age of 15 (Figure 3). 3 are unknowns.
- A total of 143 (8%) influenza episodes concerned patients admitted to intermediate care (94 unknowns). Among those,
   55 (38%) required non-invasive ventilation.
- A total of 186 (12%) influenza episodes concerned patients admitted to ICU (196 unknowns). Among those, 80 (43%) required non-invasive ventilation, 54 (29%) required invasive ventilation and 8 (4%) required ECMO.
- A total of 31 influenza episodes resulted in death during the hospitalisation in this season.

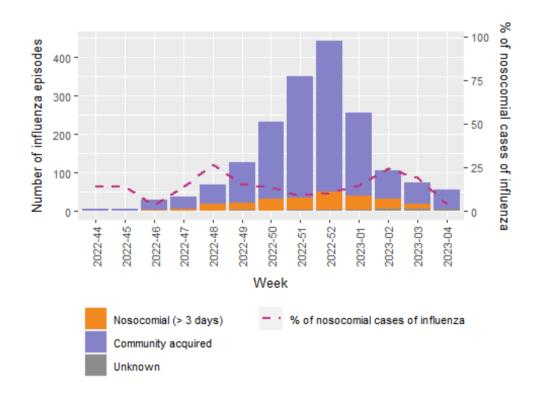


Figure 2: Number of influenza episodes per week according to the origin of infection.

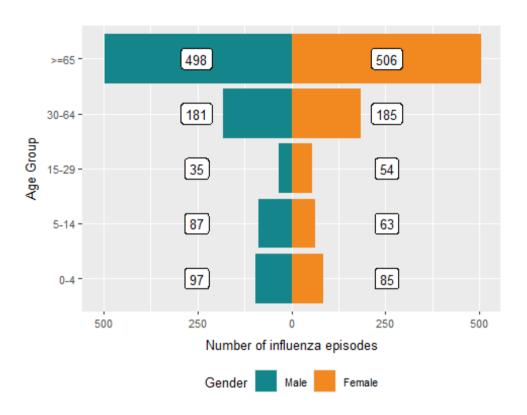


Figure 3: Demographic characteristics of influenza episodes for the season 2022-2023

#### 3. Contributions

The following members of the CH-SUR group have participated in the development of this report:

- Jonathan Sobel, Erol Orel, and Olivia Keiser from the Institute of Global Health, Geneva;
- Michèle Steiner, Marianne Rousseau-Schadegg, Anne-Flore Combaz, Jason Toko, Marie-Céline Zanella, and Stephan Harbarth from the Infection Prevention Control Division, HUG.

# 4. Acknowledgments


#### University of Geneva, Institute of Global Health (IGH):

Vancauwenberghe, Laure; Suveges, Maria; Sobel, Jonathan; Orel, Erol; Botero Mesa, Sara; Keiser, Olivia

#### Infection Control Program, University of Geneva Hospitals (HUG):

Zanella, Marie-Celine

#### Federal Office of Public Health (FOPH):



Roder, Ursina; Luminati, Ornella; Greiner, Clara; Resenterra-Charrière, Véronique; Fesser, Anna; Vonlanthen, Jasmin;

#### Centers participating in the Influenza Hospital Based Surveillance:

Kantonsspital Graubuenden (KSGR), Kantonsspital St. Gallen (KSSG), Hôpitaux Universitaires de Genève (HUG), Kinderspital Basel (UKBB), Luzerner Kantonsspital (LUKS), Kinderspital Zürich (KISPI USZ), Kantonsspital Winterthur (KSW - paediatrics only), Ente Ospedaliero Cantonale (EOC), Hôpital de Fribourg (HFR - paediatrics only), Kindersspital St. Gallen (OKS), Hôpital du Valais (HVS), Kantonsspital Münsterlingen (STGAG), Universitätspital Zürich (USZ), Centre Hospitalier Universitaire Vaudois (CHUV), Universitätspital Basel (USB), Spitaeler Schaffhausen (Spitaeler SH), Hirslanden Clinic St Ana, Inselspital Bern (INSEL).

#### 5. Definitions

**Influenza season**: As the hospitals report the influenza cases from beginning of November, we consider the influenza season from week 44 to week 16. This means that for this report the season start 4 weeks later than the season definition of WHO, which is from week 40 to week 20.

**Children** are defined as patients < 15 years of age.

The week (calendar week - Monday to Sunday), used for the figures is:

- the week of hospital admission for community-acquired infections,
- the week of diagnosis for hospital-acquired infections, or if the hospital admission date is missing for community-acquired infections,
- the week of inclusion into CH-SUR if hospital admission and diagnosis dates are missing.

**Nosocomial influenza infection**: patient who developed symptoms of influenza or tested positive for influenza 3 days or more after admission to the hospital.

**Episodes**: An episode number is given to each new admission to hospital, which is separated by at least 30 days from a prior hospitalization and lasts for more than 24 hours. Therefore, if a patient is hospitalized only once, or several times within 30 days, then both scenarios account for only one episode. Two different hospitalizations of the same patient that happen separated by 30 days result in two different episode numbers. If a patient is transferred between two hospitals participating in CH-SUR within the period of 30 days after last discharge, then these hospitalizations account for the same episode. One episode can therefore include multiple hospitalizations and each hospitalization can include multiple ICU admissions.